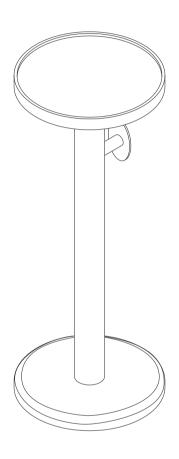
USER MANUAL



Thank you for choosing Better Bathrooms.

Please read this manual before installing your product and keep for future reference.





This product is not a seat



- Single person assembly
- Tools required
- We always recommend using professional tradespeople to install your product

Congratulations on your purchase

And welcome to our growing gang of savvy shoppers

We're on a mission to bring you extraordinary bathroom products, for less. From modern to traditional style ceramics, plus the gorgeous fixtures, fittings and furniture to match. So, you can fall in love with your space every single day.

As one of the UK's largest independent bathroom stores, we've received countless awards; including the National Business Awards UK, the Digital Entrepreneur Awards and being placed on The Sunday Times Fast Track 100.

We hope your new product goes above and beyond your expectations. However, should any problems occur, please:

- log in to your account and contact our customer services team via your self-serve portal – betterbathrooms.com/CustomerAccount/Login
- contact us via <u>betterbathrooms.com/content/contact-us</u>

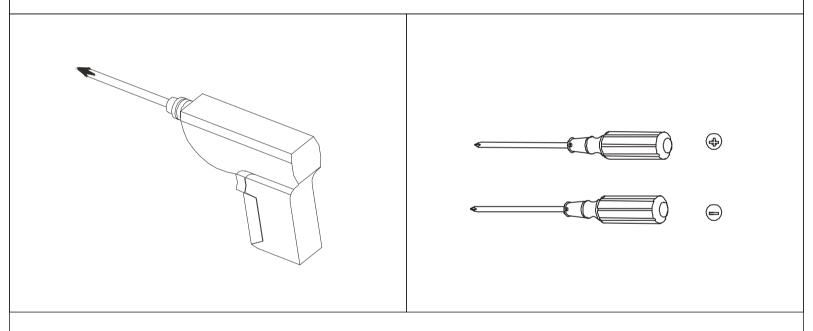
Important information

- Please read these instructions thoroughly and retain for future reference
- Maximum weight limit: table 50kg hook 5kg

Please spend 5 minutes reading this section before commencing with the installation of your new product.

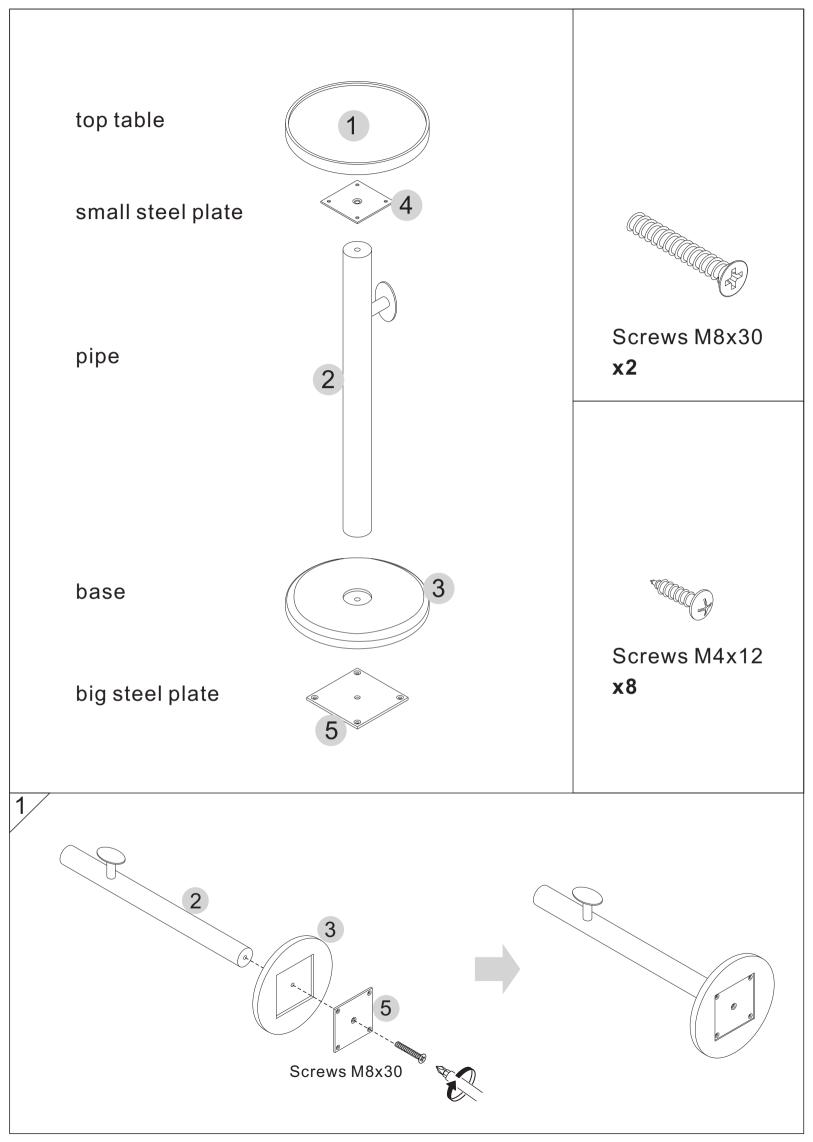
- 1. Should any of your items have a defect, please do NOT install as returns will not be accepted once fitted.
- 2. We advise that you use a qualified person to install your units, as any issues relating to poor fitting will not be accepted by the supplier.
- 3. You have purchased a handmade and in some cases hand painted product. Therefore, you may see some slight imperfections which the supplier may deem as acceptable.
- **4**. This product is water resistant but NOT waterproof. On no account should any spillages or splashes, even water, be allowed to lie on any surface. All spillages and splashes should be wiped dry, failure to do so may shorten the life expectancy of the product and invalidate any guarantees.

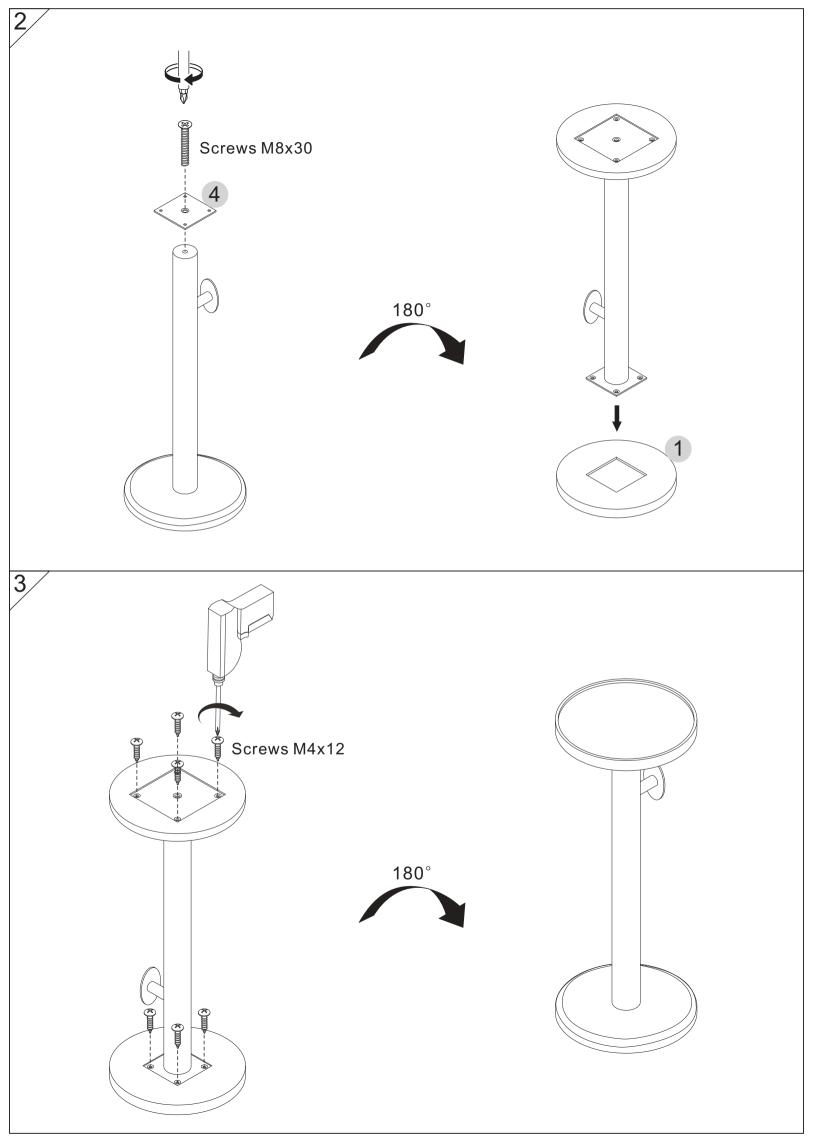
Tools required for installations





This product is not a seat







- -Clean with a soft cloth & warm soapy water only
- -Do not use abrasive cleaning agents
- -Dry unit with a cloth after use

For more information

- visit betterbathrooms.com
- email customerservices@buyitdirect.co.uk
- call **0330 390 3062**
- write to Trident Business Park, Neptune Way, Huddersfield, HD2 1UA

